

# N-Type GSD7S78T

# [615-640W]

Bifacial Dual Glass Half-cut Mono Topcon

IEC 61215 / IEC 61730 / UL 61730

**IS09001: 2015:** Quality Management System **IS014001:2015:** Environment Management System

ISO45001:2018: Occupational Health And Safety Management System
















# **KEY FEATURES**



### **SMBB Technology**

Better light trapping and current collection to improve module power output and reliability



### **Better Attenuation**

Components have better reliability and lower LID/LETID attenuation



#### **Double Power Output**

For higher power output, backside power output can be increased 5-25%



#### **Wider Application**

No water-permeability and high wear-resistance, can be widely used in high-humid, windy and dusty area



#### **PID Resistance**

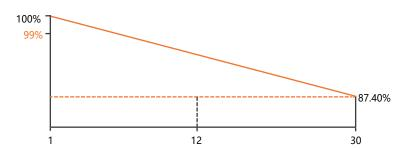
Excellent Anti-PID performance guarantee via optimized mass-production process and materials control

# **Guaranteed Power Performance**

**25** Years Product Warranty

**30** Years Linear Power Warranty

**0.40%** Annual Degradation Over 30 Years



As different markets have different certification requirements, please consult our G-Star sales group to obtain the corresponding certification for the local market. If any special requirements are needed for the specific installing environment, pleae feel free to contact G-star technical support department anytime.

info@gstar-solar.com \*Version No.: GS-202401

# **GSD7S78T**

# 615-640W

Bifacial Dual Glass Half-cut Mono Topcon

# Weight

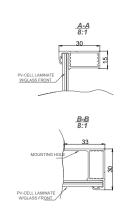
34.6 kg

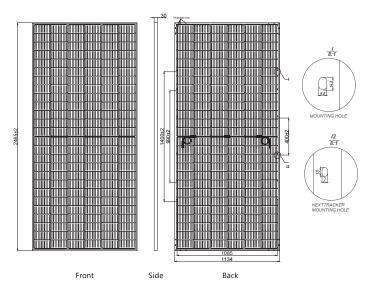
#### **Dimensions**

2465X1134X30mm

# **Packaging**

36pcs/pallet,576pcs/ 40'HQ Container 576pcs/ 40'HQ Container(USA)





OPERATING CONDITIONS		MECHANICAL CHARACTERISTICS		
Operating Temperature	-40°C~+85°C	Cell Type	N type Monocrystalline 182*91mm	
Maximum System Voltage	1500V/DC(IEC)	No. Of Cells	156 pcs in series (2x78)	
Maximum Series Fuse Rating	30A	Front Glass	2.0mm, Anti-Reflection Coating	
Power Tolerance	0~+3%	Back Glass	2.0mm, Heat Strengthened Glass	
Temperature Coefficients Of Pmax	-0.30%/°C	Frame	Anodized Aluminium Alloy, silver or black	
Temperature Coefficients Of Voc	-0.25%/°C	Junction Box	IP68 ,3Bypass Diodes	
Temperature Coefficients Of Isc	0.046%/°C	Output Cables	300mm in legth or Customized Length	
Nominal Module Operating Temperature(NMOT)	43±2°C	Connectors	MC4/MC4-EVO2	
*Under STC :BACKside Output Ration =Pmax(rear)/Pmax(front)	80%±5%	Mechanical Load	5400Pa(Front)/2400Pa(Back)	

### **ELECTRICAL PARAMETERS AT STC**

Module Type	GSD7S78T-615WT	GSD7S78T-620WT	GSD7S78T-625WT	GSD7S78T-630WT	GSD7S78T-635WT	GSD7S78T-640WT
Maximum Power(Pmax)	615	620	625	630	635	640
Maximum Power Voltage (Vmp)	45.77	45.93	46.10	46.26	46.42	46.58
Maximum Power Current (Imp)	13.44	13.50	13.56	13.62	13.68	13.74
Open-Circuit Voltage (Voc)	55.44	55.58	55.72	55.86	56.00	56.15
Short-Circuit Current (lsc)	14.11	14.19	14.27	14.35	14.43	14.51
Module Efficiency STC (%)	22.00%	22.18%	22.36%	22.54%	22.72%	22.90%
STC: Irradiance 1000W/m²,AM=1.5, Cell temperature 25°C.						

# **ELECTRICAL PARAMETERS AT BSTC\*\***

Maximum Power(Pmax)	680	685	690	695	700	705		
Maximum Power Voltage (Vmp)	45.77	45.92	46.10	46.25	46.64	46.57		
Maximum Power Current (lmp)	14.86	14.92	14.97	15.03	15.01	15.14		
Open-Circuit Voltage (Voc)	55.44	55.58	55.72	55.86	56.00	56.15		
Short-Circuit Current (lsc)	15.62	15.71	15.80	15.89	15.98	16.07		
Module Efficiency STC (%)	24.33%	24.51%	24.68%	24.86%	25.04%	25.22%		

 $<sup>^{\</sup>star\star} BSTC: Front side irradiation 1000W/m^2, Back side reflection iradiation 135W/m^2, AM=1.5, Cell temperature 25^{\circ} C. AM=1.5, Cell temperature 25^{\circ}$ 

# **IV-CURVE**

